

SB1020FCT - SB10100FCT



10A DUAL SCHOTTKY BARRIER RECTIFIER

Features

- Schottky Barrier Chip
- **Guard Ring for Transient Protection**
- Low Forward Voltage Drop
- Low Reverse Leakage Current
- High Surge Current Capability
- Plastic Material has UL Flammability Classification 94V-O

Mechanical Data

Case: ITO-220, Full Molded Plastic

Terminals: Plated Leads Solderable per MIL-STD-202, Method 208

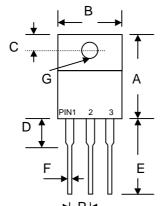
Polarity: See Diagram

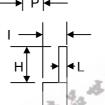
Weight: 2.24 grams (approx.)

Mounting Position: Any

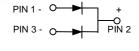
Mounting Torque: 11.5 cm-kg (10 in-lbs) Max.

Lead Free: For RoHS / Lead Free Version, Add "-LF" Suffix to Part Number, See Page 4





ITO-220					
Dim	Min	Max			
Α	14.60	15.40			
В	9.70	10.30			
С	2.55	2.85			
D	3.56	4.16			
Е	13.00	13.80			
F	0.30	0.90			
G	3.00 Ø	3.50 Ø			
Н	6.30	6.90			
I	4.20	4.80			
J	2.50	2.90			
K	0.36	0.80			
L	2.90	3.30			
Р	2.29	2.79			
All Dimensions in mm					

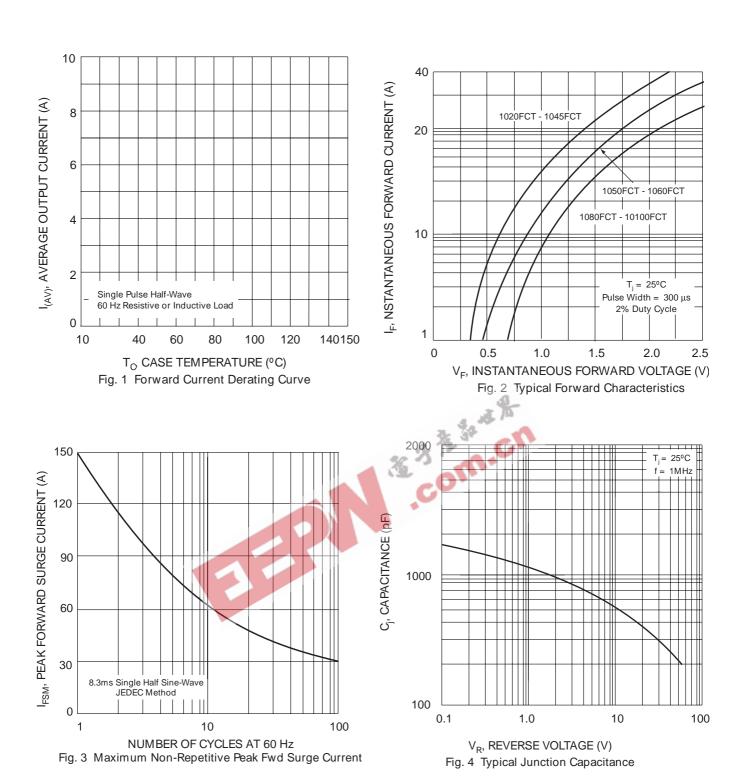


Maximum Ratings and Electrical Characteristics @TA=25°C unless otherwise specified

Single Phase, half wave, 60Hz, resistive or inductive load. For capacitive load, derate current by 20%.

Characteristic	Symbol	SB 1020FCT	SB 1030FCT	SB 1040FCT	SB 1045FCT	SB 1050FCT	SB 1060FCT	SB 1080FCT	SB 10100FCT	Unit
Peak Repetitive Reverse Voltage Working Peak Reverse Voltage DC Blocking Voltage	Vrrm Vrwm Vr	20	30	40	45	50	60	80	100	V
RMS Reverse Voltage	VR(RMS)	14	21	28	32	35	42	56	70	V
Average Rectified Output Current @T _C = 95°C	lo	10						Α		
Non-Repetitive Peak Forward Surge Current 8.3ms Single half sine-wave superimposed on rated load (JEDEC Method)	İFSM	150						А		
Forward Voltage @I _F = 5.0A	VFM	0.55 0.75		75	0.85		V			
Peak Reverse Current $@T_A = 25^{\circ}C$ At Rated DC Blocking Voltage $@T_A = 100^{\circ}C$	IRM	0.5 50				mA				
Typical Junction Capacitance (Note 1)	Cj	700						pF		
Operating and Storage Temperature Range	Тj, Tsтg	-65 to +150							°C	

Note: 1. Measured at 1.0 MHz and applied reverse voltage of 4.0V D.C.



MARKING INFORMATION



WTE = Manufacturer's Logo SB10xxFCT = Device Number

xx = 20, 30, 40, 45, 50, 60, 80 or 100

Polarity = As Marked on Body

PACKAGING INFORMATION

BULK

Tube Size	Quantity	Inner Box Size	Quantity	Carton Size	Quantity	Approx. Gross Weight (KG)
L x W x H (mm)	(PCS)	L x W x H (mm)	(PCS)	L x W x H (mm)	(PCS)	
525 x 31 x 6	50	555 x 145 x 95	2,000	572 x 306 x 218	8,000	19.0

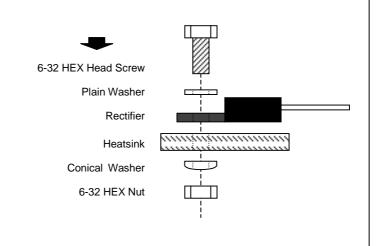
Note: 1. Anti-static tube, water clear color.

RECOMMENDED SCREW MOUNTING ARRANGEMENT

The full molded plastic package affords a major reduction of hardware as compared to a standard TO-220 package. However, precautions should be made in mounting procedure.

A conical washer should be used to apply proper force to the device. Screw should not be tightened with any type of air-forced torque or equipment that may cause crack on device package.

A layer of thermal grease or thermal pad in the interface will be considerably helpful for heat dissipation.



ORDERING INFORMATION

Product No.	Package Type	Shipping Quantity
SB1020FCT	ITO-220	50 Units/Tube
SB1030FCT	ITO-220	50 Units/Tube
SB1040FCT	ITO-220	50 Units/Tube
SB1045FCT	ITO-220	50 Units/Tube
SB1050FCT	ITO-220	50 Units/Tube
SB1060FCT	ITO-220	50 Units/Tube
SB1080FCT	ITO-220	50 Units/Tube
SB10100FCT	ITO-220	50 Units/Tube

- Shipping quantity given is for minimum packing quantity only. For minimum order quantity, please consult the Sales Department.
- order quantity, please consult the Sales Department.

 To order RoHS / Lead Free version (with Lead Free finish), add "-LF" suffix to part number above. For example, SB1020FCT-LF.



Won-Top Electronics Co., Ltd (WTE) has checked all information carefully and believes it to be correct and accurate. However, WTE cannot assume any responsibility for inaccuracies. Furthermore, this information does not give the purchaser of semiconductor devices any license under patent rights to manufacturer. WTE reserves the right to change any or all information herein without further notice.

WARNING: DO NOT USE IN LIFE SUPPORT EQUIPMENT. WTE power semiconductor products are not authorized for use as critical components in life support devices or systems without the express written approval.

Won-Top Electronics Co., Ltd.

No. 44 Yu Kang North 3rd Road, Chine Chen Dist., Kaohsiung, Taiwan

Phone: 886-7-822-5408 or 886-7-822-5410

Fax: 886-7-822-5417 Email: sales@wontop.com Internet: http://www.wontop.com

We power your everyday.